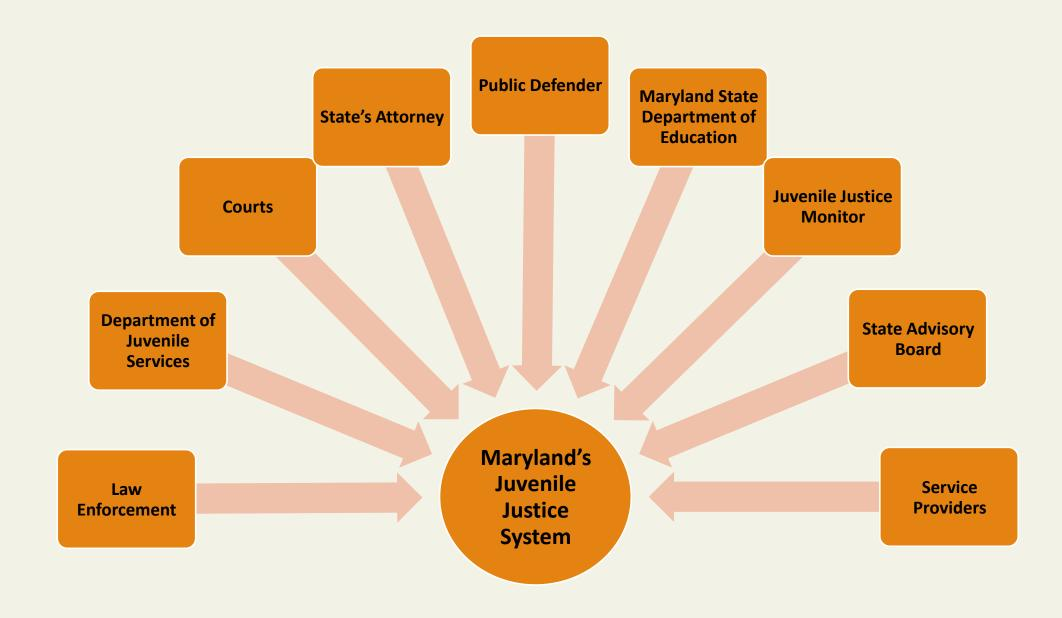
Department of Juvenile Services





SAM ABED, SECRETARY

OCTOBER 23, 2019



Department of Juvenile Services

The Department of Juvenile Services (DJS) is an executive agency whose primary task is to appropriately manage, supervise and treat youth who are involved in the juvenile justice system in Maryland.




Department of Juvenile Services Committed and Detention Programs Western Region Central Region Cecil B-more City Frederick Baltimore Co2.ty Region Baltim Metro Region Committed Programs a. Meadow Mt. Youth Center Prince George's b. Backbone Mt. Youth Center c. Savage Mt. Youth Center d. Green Ridge Youth Center e. Victor Cullen Center Wicomico f. J. DeWeese Carter Youth Facility Southern Region Secure Detention Facilities 1. Baltimore City Juvenile Justice Center 2. Charles H. Hickey, Jr. School 3. Western Maryland Children's Center 4. Lower Eastern Shore Children's Center MARYLAND 5. Thomas J.S. Waxter Children's Center Department of 6. Alfred D. Noyes Center Juvenile Services 7. Cheltenham Youth Detention Center Successful Youth . Strong Leaders . Safer Communities

✓ Detention Facility – serves youth who are pending a court hearing and require secure custody for the protection of themselves or the community. This includes youth awaiting adjudication, charged as adult awaiting a transfer hearing, and youth awaiting placement in a committed facility.

✓ Committed Facility – serves youth that are court ordered, post-disposition, to an out-ofhome treatment facility to receive rehabilitative services. Committed facilities are classified as either community based residential, staff secure, or hardware secure.

Developmental Approach to Juvenile Justice Reform

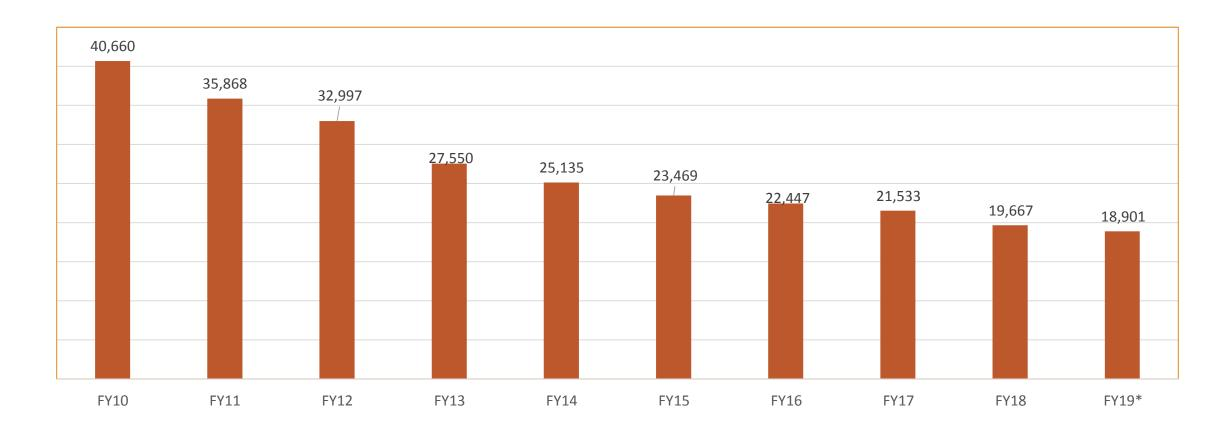


Hallmarks of the Developmental Approach

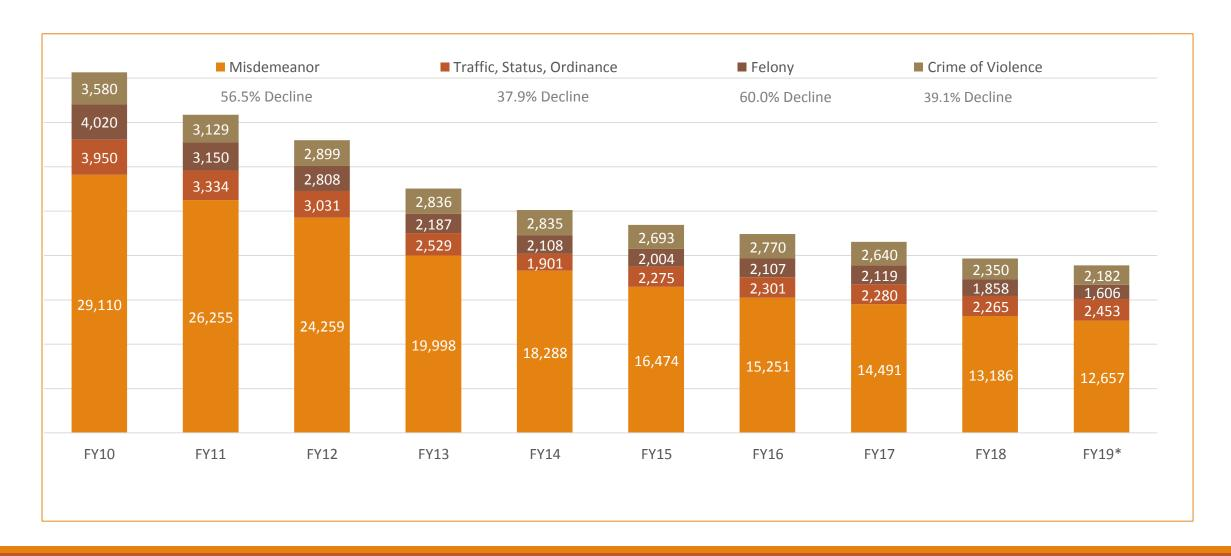
- Accountability Without Criminalization
- Alternatives to Justice System Involvement
- Individualized Response Based on Assessment of Needs and Risks
- Confinement Only When Necessary for Public Safety
- A Genuine Commitment to Fairness
- Sensitivity to Disparate Treatment
- Family Engagement

Maryland Juvenile Complaints Have Declined Significantly

• Statewide complaints referred to DJS Intake have declined 53.5% over 10 years.

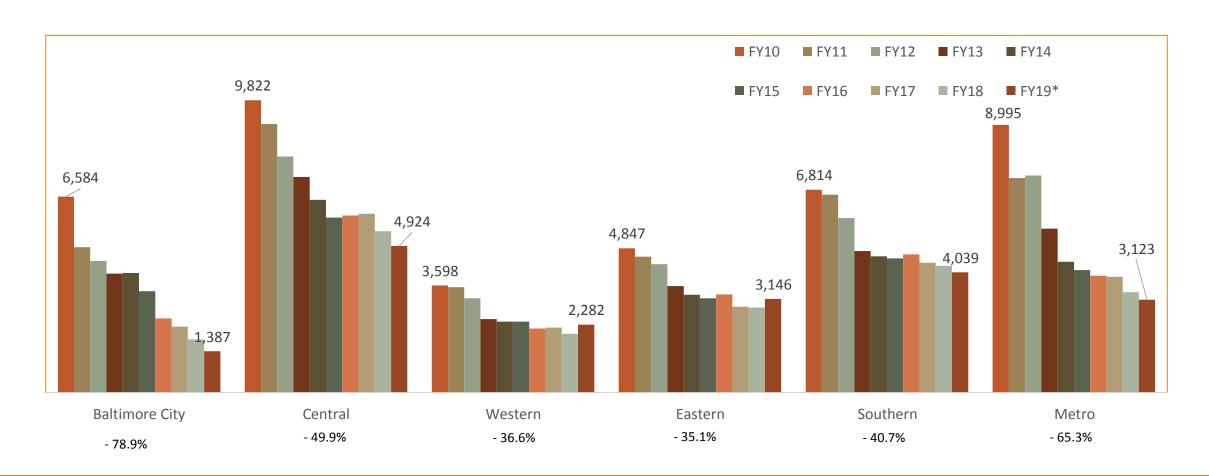


Maryland Juvenile Complaints Have Declined In All Categories Between FY2010 and FY2019



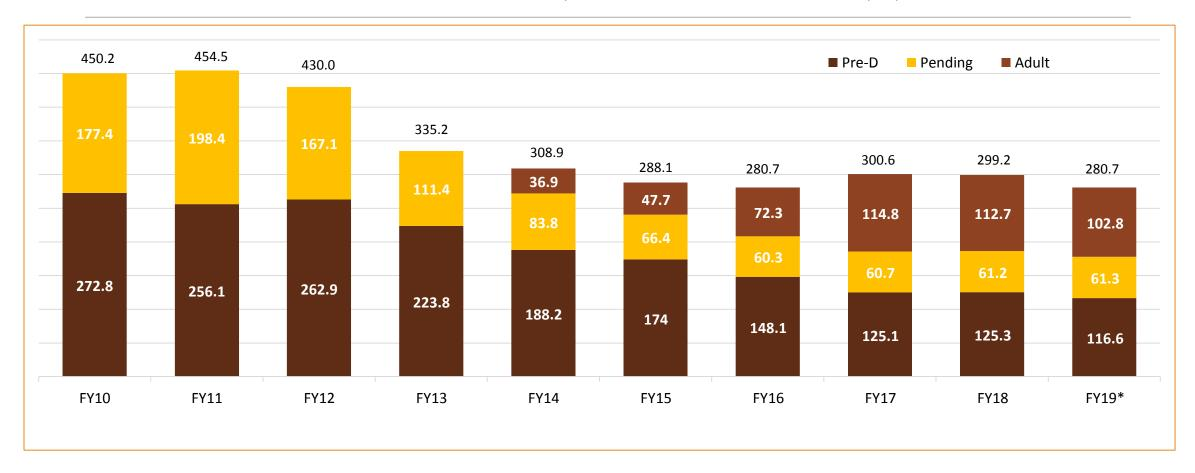
Complaints Have Declined Significantly in All Regions

• Between FY10 and FY19 Regional complaints declined between **35.1%** and **78.9%**.



Maryland Juvenile Detention Population Declined Significantly

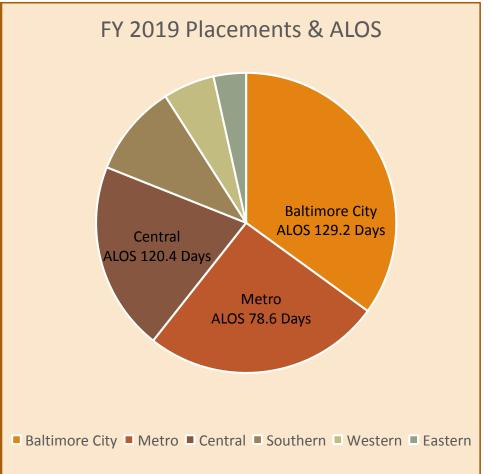
- The average daily juvenile court population in DJS detention declined 60.5% over 10 years.
- Cases detained for the Adult Court now make up 36.6% of the DJS detained population.



Youth Charged as Adults

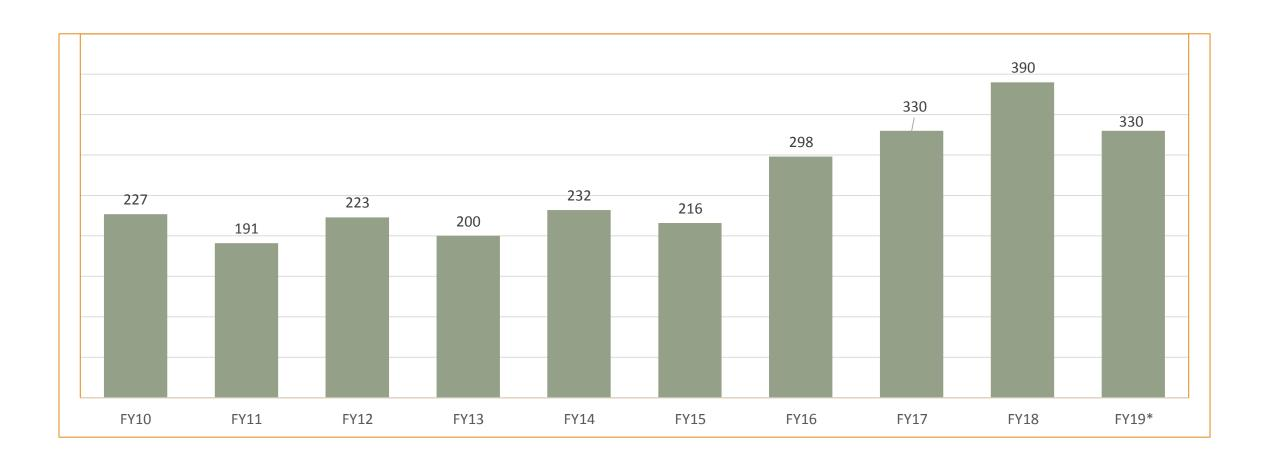
If a youth charged as an adult is eligible for transfer to the juvenile justice system, the youth may be held in a juvenile detention facility pending a Court hearing.

| | Placements | | | FY 2019* | |
|-----------|------------|------------|------------|----------|-------|
| | FY 2017 | FY 2018 | FY 2019 | ADP | ALOS |
| Statewide | 402 | 334 | 364 | 102.8 | 108.2 |



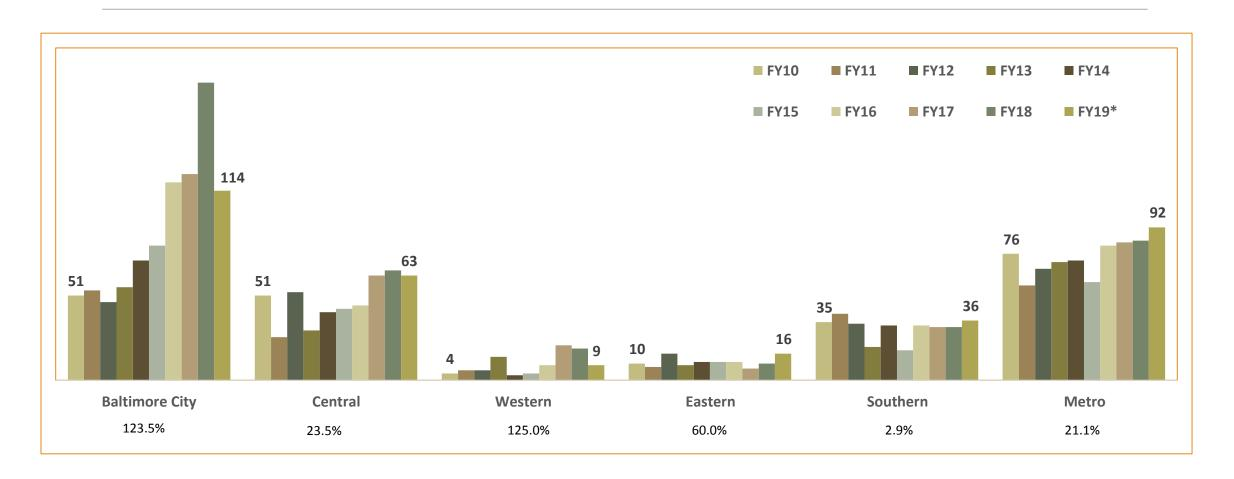
Cases Transferred to Juvenile Court Have Increased in Maryland

• Between FY10 and FY19 cases transferred increased 45.4%.



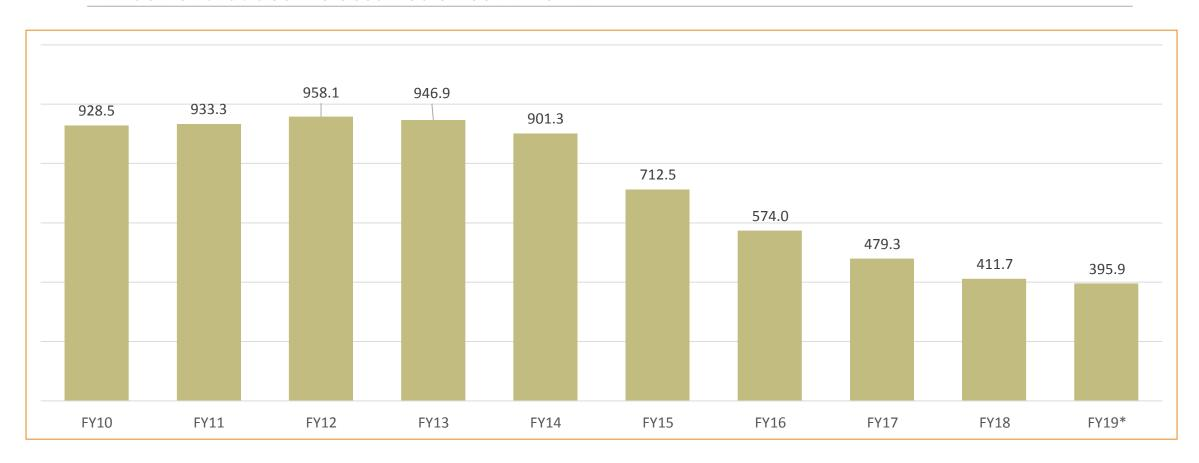
Cases Transferred to Juvenile Court Have Increased in All Regions

- Baltimore City transferred cases increased 123.5%.
- Southern region cases increased 2.9%.



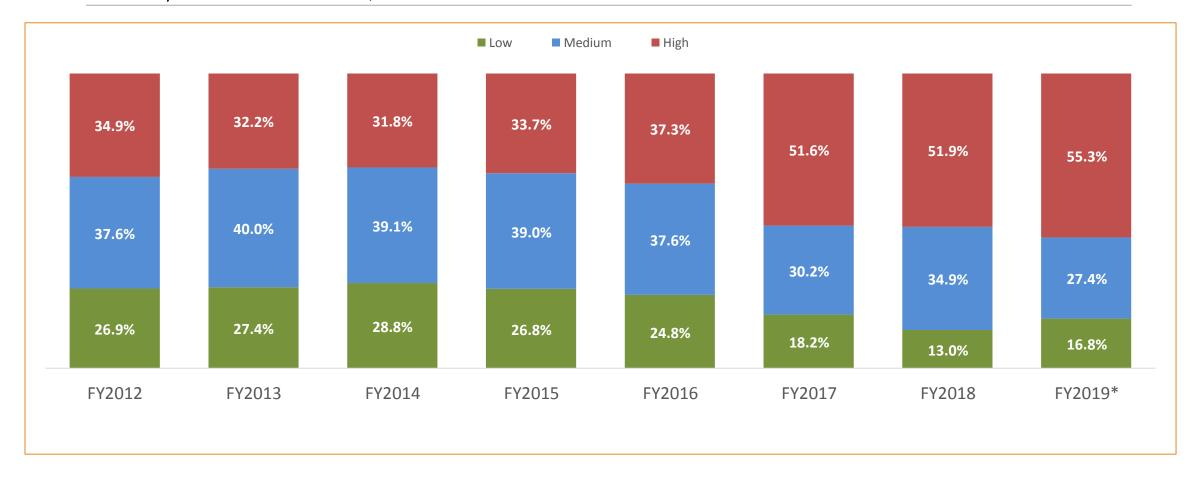
Committed Youth Population Has Declined Sharply

- The total average daily population (ADP) of Maryland youth committed by the juvenile court to out-of-home placement declined **57.4%** over 10 years, from 928.5 in FY10 to 395.9 in FY19.
- Much of that decline occurred since FY 2014.



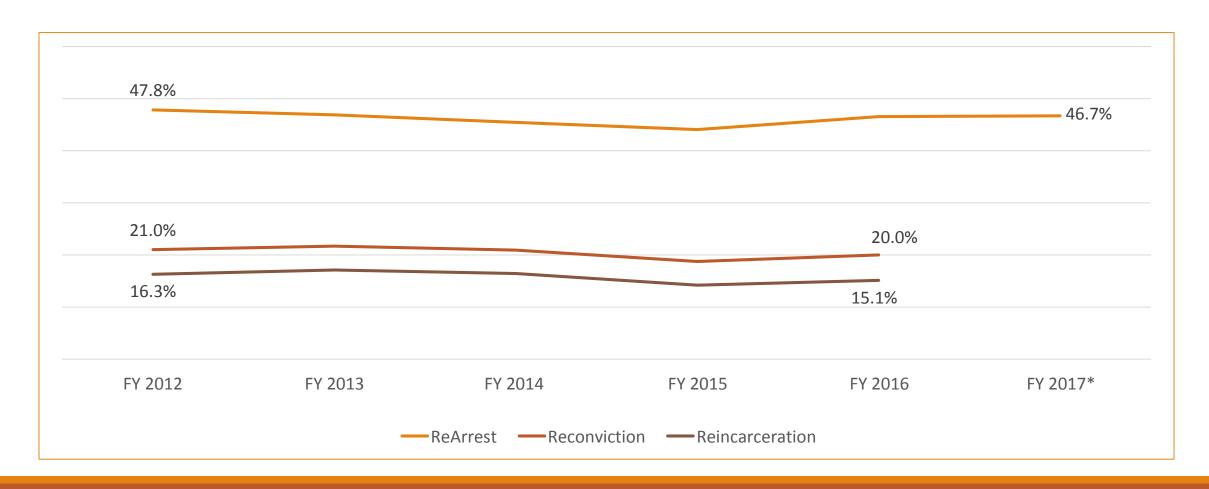
New Commitments by Assessed MCASP Risk Level FY2012 – FY2019

• Since FY 2012, the proportion of newly committed youth who were low risk decreased by more than a third, from 26.9% to 16.8%.



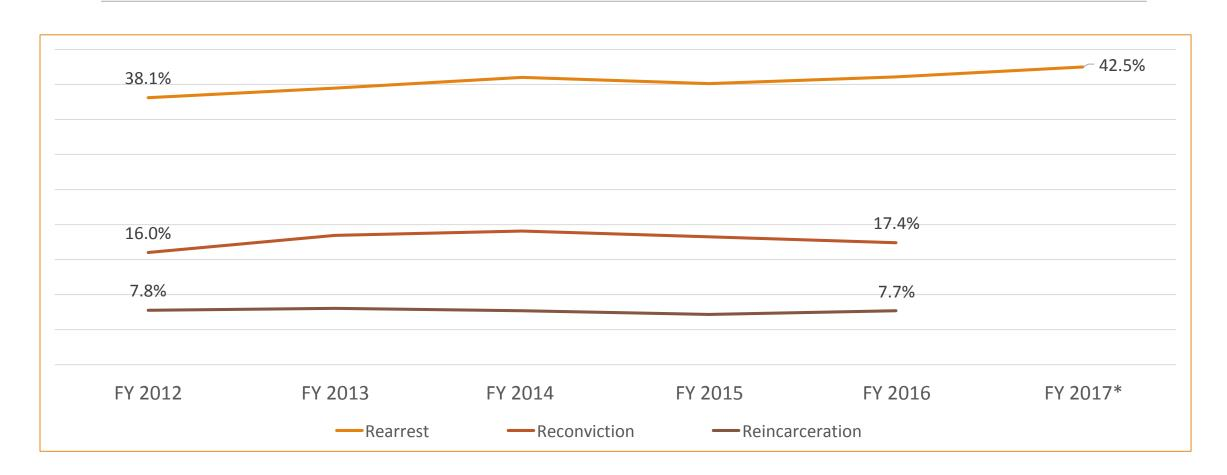
Rates of Recidivism Remain Relatively Flat, While Committed Youth Are Increasingly Higher Risk

 Between FY 2012 and FY 2016, the rate of juvenile or adult reconviction one year from release declined 1.0 percentage points.



Rates of Recidivism For New Probation Cases Remain Relatively Flat

• Between FY 2012 and FY 2016, the rate of juvenile or adult reconviction one year from release increased 1.4 percentage points.



Resources

DJS Website

www.djs.maryland.gov

Data Resource Guides

www.djs.maryland.gov/data-resource-guides.asp

Implementing Juvenile Justice Reform, National Research Council of the National Academies

http://www.nap.edu/catalog/18753/implementing-juvenile-justice-reform-the-federal-role

All data presentations were prepared by the Maryland Department of Juvenile Services Office of Research and Evaluation

For More Information

Betsy Fox Tolentino

Executive Director of Pre-adjudication, Intake and Reform

Betsy.Tolentino@Maryland.gov

Cell – 410-599-8004

James Johnston

Director of Legislation and Policy

James.Johnston@Maryland.gov