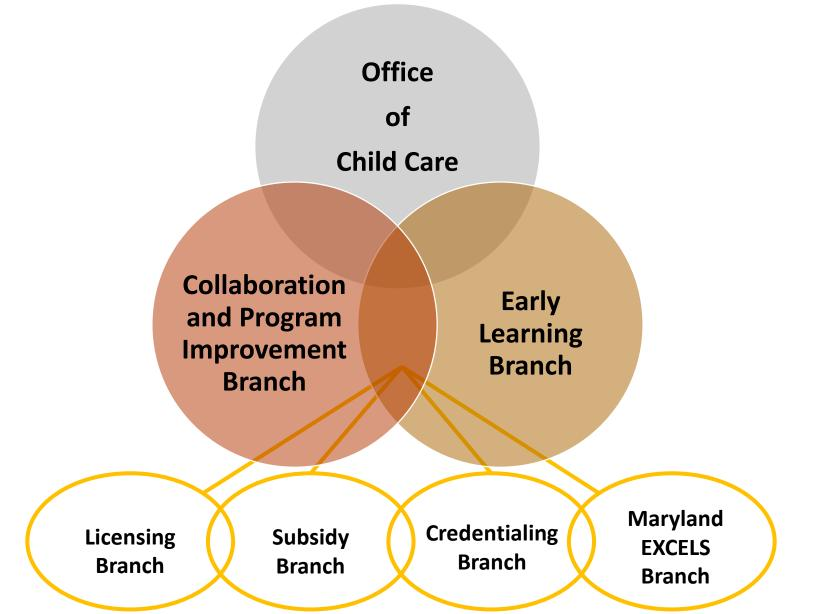
Commission on Innovation and Excellence in Education Early Childhood Workgroup May 17, 2018



Division of Early Childhood



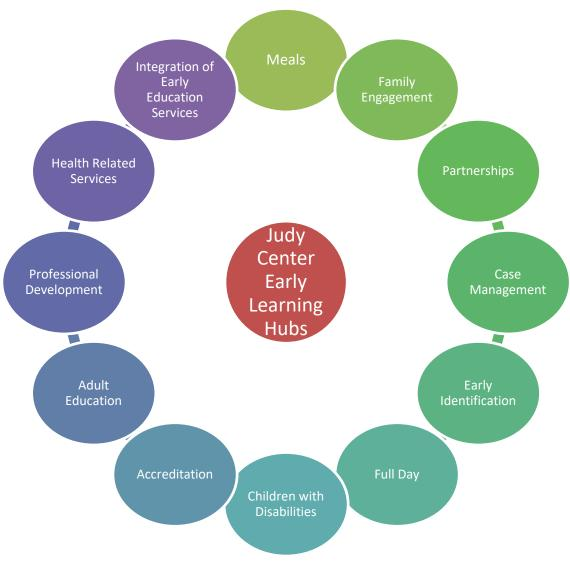
Background on Initiatives and Programs at the Division of Early Childhood

- Judy Center Early Learning Hubs
- Family Support Centers
- Maryland EXCELS
- Prekindergarten
- Child Care Career and Professional Development Fund (CCCPDF)

Judy Center Early Learning Hubs



Twelve Component Standards



Currently

- 57 Judy Center Early Learning Hubs
- 15,633 children served in target communities

FY2019

 Grant applications received to provide 55 Judy Center Early Learning Hubs

Growth –five Judy Center Early Learning Hubs each year over the next five years FY2020 - FY2024 at \$330,000 each 60 Hubs • FY2020 65 Hubs • FY2021 • FY2022 70 Hubs • FY2023 75 Hubs • FY2024 80 Hubs

Judy Center Early Learning Hubs

Family Support Centers

Overview

Maryland's Network of 25 Family Support Centers provide free, comprehensive services to families, targeting parents and their children from birth through age three. Funding is provided by the Maryland State Department of Education, the U.S. Department of Health and Human Services, private foundations, corporations, and individuals.

Currently

Family Support Centers (FSC) are located in 15 counties: Allegany, Anne Arundel, Baltimore City, Baltimore, Carroll, Cecil, Dorchester, Frederick, Kent, Montgomery, Prince George's, Queen Anne's, Talbot, Washington

9 counties needing FSC: Calvert, Charles, Garrett, Harford, Howard, Saint Mary's, Somerset, Wicomico, Worcester

Future

Increase by 2 FSC each year over 5 years FY2020 – FY2024 to ensure at least one Family Support Center in each jurisdiction at approximately \$250,000 each

FY2020 27 FSC

FY2021 29 FSC

FY2022 31 FSC

FY2023 33 FSC

FY2024 35 FSC

Maryland EXCELS

Percentage of Eligible Programs Participating

Licensed Child Care Centers (including school-age): 73%

• Family Child Care: 41%

School-based: 15%

Community-based Prek Programs*

- Number of Community-based Prek programs in Maryland: 2,700*
- Number of Community-based Prek programs participating in EXCELS: 1,980
- Percent of Community-based Prek programs participating in EXCELS: 73%

School-based Prek Programs

- Number of school-based Prek in Maryland: 748
- Number of school-based Prek programs in Maryland EXCELS: 117
- Percent of school-based Prek programs participating in EXCELS: 15%

^{*}Licensed Child Care Centers (including school-age)



| Maryla | and EXCELS | Number o | f Published | l Programs | by Count | y 4.2.18 |
|--------------------|------------------|------------------|------------------|------------------|------------------|----------------------------|
| | | | | | | |
| Jurisdiction | Quality Rating 1 | Quality Rating 2 | Quality Rating 3 | Quality Rating 4 | Quality Rating 5 | Total Published Program |
| Allegany | 37 | 1 | 3 | 2 | 5 | 4: |
| Anne Arundel | 164 | 24 | 60 | 3 | 17 | 26 |
| Baltimore | 431 | 48 | 64 | 9 | 21 | 57 |
| Baltimore (city) | 518 | 51 | 67 | 8 | 19 | 66 |
| Calvert | 47 | 12 | 6 | 3 | 7 | 7. |
| Caroline | 19 | 2 | 9 | 0 | 4 | 34 |
| Carroll | 54 | 6 | 18 | 3 | 16 | 9 |
| Cecil | 42 | 4 | 8 | 1 | 0 | 5 |
| Charles | 99 | 7 | 7 | 0 | 8 | 12 |
| Dorchester | 18 | 2 | 9 | 1 | 7 | 3 |
| Frederick | 90 | 19 | 14 | 7 | 14 | 14 |
| Garrett | 11 | 0 | 2 | 1 | 12 | 2 |
| Harford | 117 | 21 | 16 | 1 | 11 | 16 |
| Howard | 136 | 33 | 18 | 2 | 18 | 20 |
| Kent | 5 | 0 | 1 | 1 | 3 | 1 |
| Montgomery | 336 | 83 | 101 | 14 | 61 | 59 |
| Prince George's | 489 | 73 | 47 | 5 | 24 | 63 |
| Queen Anne's | 16 | 3 | 2 | 1 | 4 | 2 |
| Saint Mary's | 33 | 1 | 5 | 0 | 3 | 4 |
| Somerset | 18 | 2 | 5 | 0 | 4 | 2 |
| Talbot | 14 | 3 | 1 | 1 | 8 | 2 |
| Washington | 63 | 18 | 9 | 2 | 22 | 11 |
| Vicomico | 58 | 6 | 11 | 4 | 8 | 8 |
| Worcester | 12 | 2 | 5 | 1 | 6 | 2 |
| Grand Total | 2827 | 421 | 488 | 70 | 302 | 410 |



| Mary | land EXCELS I | icensed Child | Care by County | 4.2.18 |
|------------------|---|------------------------|-----------------------|---|
| Jurisdiction | Number of Licensed Child Care Programs | Child Care Programs in | _ | Percent of Licensed Child Care Programs in EXCELS |
| Allegany | 76 | | . • | 68% |
| Anne Arundel | 731 | 305 | 426 | 42% |
| Baltimore | 1226 | 624 | 602 | 51% |
| Baltimore (city) | 849 | 690 | 159 | 81% |
| Calvert | 158 | 79 | 79 | 50% |
| Caroline | 86 | 40 | 46 | 47% |
| Carroll | 221 | 98 | 123 | 44% |
| Cecil | 127 | 61 | 66 | 48% |
| Charles | 280 | 140 | 140 | 50% |
| Dorchester | 65 | 34 | 31 | 52% |
| Frederick | 455 | 163 | 292 | 36% |
| Garrett | 32 | 22 | 10 | 69% |
| Harford | 375 | 167 | 208 | 45% |
| Howard | 519 | 228 | 291 | 44% |
| Kent | 25 | 9 | 16 | 36% |
| Montgomery | 1378 | 647 | 731 | 47% |
| Prince George's | 1203 | 656 | | |
| Queen Anne's | 94 | 28 | | |
| Saint Mary's | 223 | 49 | 174 | 22% |
| Somerset | 31 | _ | 3 | 90% |
| Talbot | 57 | 29 | 28 | 51% |
| Washington | 241 | | | |
| Wicomico | 140 | | | |
| Worcester | 50 | 25 | 25 | 50% |
| Statewide Totals | 8642 | 4376 | 4266 | 51% |

Prekindergarten Programs Length of Day

- COMAR 13a.06.02.05(3)
 - 5 days per week for a minimum of 2.5 hours per day consistent with the school calendar approved by the local board
- Preschool Expansion Grants
 - Length of day must be the same length as the rest of the school day, which in Maryland is 6.5 hours, 5 days per week
- There is no requirement for a breakdown of the time between instructional, meal, child care, etc.



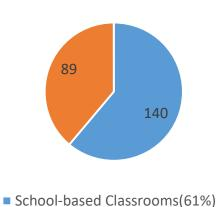
Prekindergarten Enrollment 2017-2018 School Year

| | 5 year-olds | 4 year-olds | 3 year-olds | Under 3 | All Children |
|----------|-------------|-------------|-------------|---------|--------------|
| Half-day | 116 | 14,899 | 2,700 | 132 | 17,847 |
| Full-day | 61 | 11,633 | 874 | 3 | 12,571 |
| TOTAL | 177 | 26,532 | 3,574 | 135 | 30,418 |

Note: This includes children in State PreK; Head Start where the local school system is the grantee; programs funded through the Federal Preschool Development Grants program; and programs funded through the Individuals with Disabilities Education Act (IDEA).

Preschool Development Grants

Type of Setting



Community-based Classrooms (39%)

| Year | Preschool Development Grants Slots |
|---------|------------------------------------|
| FY16 | New: 1,459 |
| | Improved*: 1,273 |
| FY17 | New: 1,327 |
| | Improved: 2,203 |
| FY18 | New: 1,571 |
| Targets | Improved: 2,701 |
| FY19 | New: 1672 |
| Targets | Improved: 3090 |

^{*} An "improved" slot is a slot that already existed at the time of application and will be improved to meet the definition of a high-quality preschool program slot (as defined in the Preschool Development Grants program) using any of the five methods: extending programs from half-day to full-day; limiting class size to 20 and decreasing child-to-staff ratios to 1:10; employing and compensating a teacher with a bachelor's degree; providing in-service, evidence-based professional development, such as coaching; or providing comprehensive services.



Professional Requirements for Prekindergarten Programs COMAR Title 13A.06.02.05

- Lead PreK Teachers
 - State professional certificate in early childhood education (prekindergarten-grade 3)
- Assistant PreK Teachers
 - High school diploma, or its equivalent, or a CDA

Child Care Career and Professional Development Fund (CCCPDF)

- Yearly allocation for the fund is \$1.5 million.
- Each College/University submits a grant proposal each year.
- Funds are paid to Each College/University, not directly to students
- Funds cover tuition, books, and college fees for each student.
- The student is required to complete the Service Commitment:
 - Remain employed in the child care field at least 10 hours per week during program
 - Upon completion of the college degree or withdrawal from the Fund for a period of, whichever is less —
 - One month for each college credit,
 - Two years for a completed associate's degree, or
 - Four years for a completed bachelor's degree.



331 students enrolled in CCCPDF 21 participating Colleges/Universities

| FY 15/16 | 309 |
|----------|-----|
| FY 16/17 | 282 |
| FY 17/18 | 331 |

Note: The fund covers full tuition, fees and books and does not include room/boarding.